H = wardrobe internal height LT LT = wardrobe internal depth T = door thickness

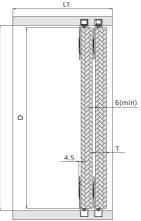
Wardrobe internal depth: LT = 95(min)Door height D=H-12+3/0 Door thickness T \geq 16 Distance from door bottom to bottom track surface: 2~11

Just

Planning -

Released

> New products from Lincoln Sentry



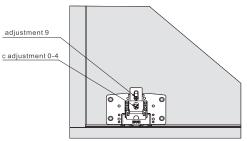
W = door widthL = wardrobe internal width Door width: W = L/2 + 15Door self-closing distance k=50

00

PRO Sliding [

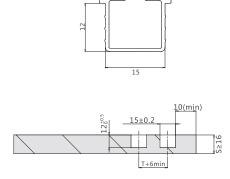
Sliding Door Installation Dimensions (mm)

Sliding Door Drilling Dimensions (mm)



ŝ 32 0 9 0 50min 80(min 12

Top and Bottom Track Installation Dimensions (mm)



Contact your local Lincoln Sentry Territory Manager for more details. BR0129CH







